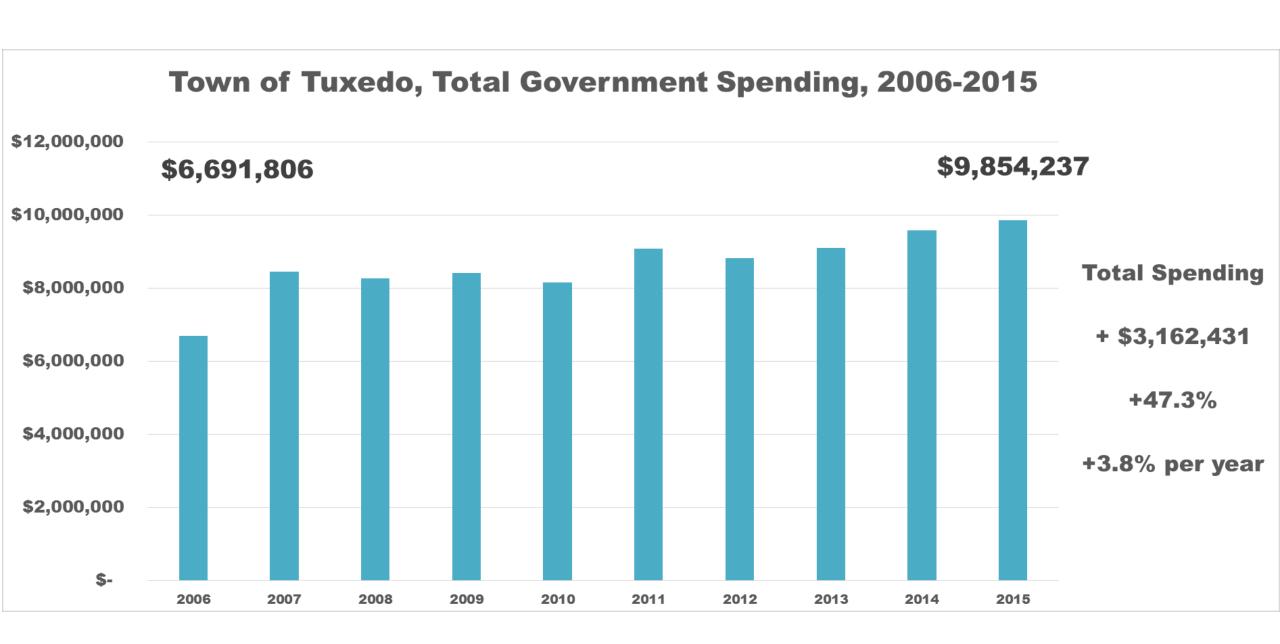
# FISCAL UPDATE

2016 TENTATIVE BUDGET

# HOW DID WE GET HERE?

## **GOVERNMENT SPENDING 2006-2015**



#### **GENERAL GOVERNANCE**

- SUPERVISOR / TOWN BOARD
- CLERK
- JUSTICE COURT
- ASSESSOR / TAX COLLECTION
- ATTORNEY
- ENGINEER
- PLANNER
- PARKS & RECREATION
- SAFETY INSPECTION
- PLANNING / ZONING / ARCHITECTURE

#### **SPECIAL DISTRICT**

- AMBULANCE
- FIRE PREVENTION
- LIBRARY

#### LAW ENFORCEMENT

- POLICE
- PUBLIC SAFETY
- EMERGENCY MANAGEMENT

#### **HIGHWAYS & SEWER**

- ROAD MAINTENANCE
- SNOW REMOVAL
- SEWER SYSTEM
- DRAINAGE SYSTEM

#### **GENERAL GOVERNANCE**

- SUPERVISOR / TOWN BOARD
- CLERK
- JUSTICE COURT
- ASSESSOR / TAX COLLECTION
- ATTORNEY
- ENGINEER
- PLANNER

- PARKS & RECREATION \$2.8M

- SAFETY INSPECTION 29%

- PLANNING / ZONING / ARCHITECTURE

#### **LAW ENFORCEMENT**

- POLICE
- PUBLIC SAFETY
- EMERGENCY MANAGEMENT

\$2.9M 29%

#### **HIGHWAYS & SEWER**

- ROAD MAINTENANCE
- SNOW REMOVAL
- SEWER SYSTEM
- DRAINAGE SYSTEM

\$1.8M 18%

#### **SPECIAL DISTRICT**

- AMBULANCE


\$1.8M

- FIRE PREVENTION

**19%** 

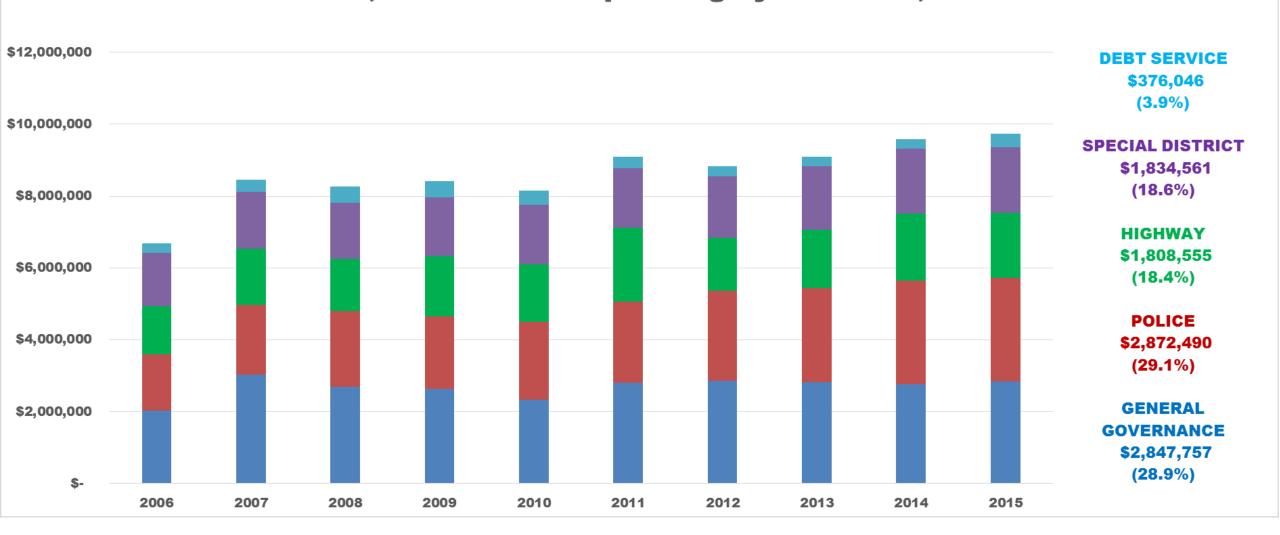
- LIBRARY

## **GOVERNMENT SPENDING 2006-2015**



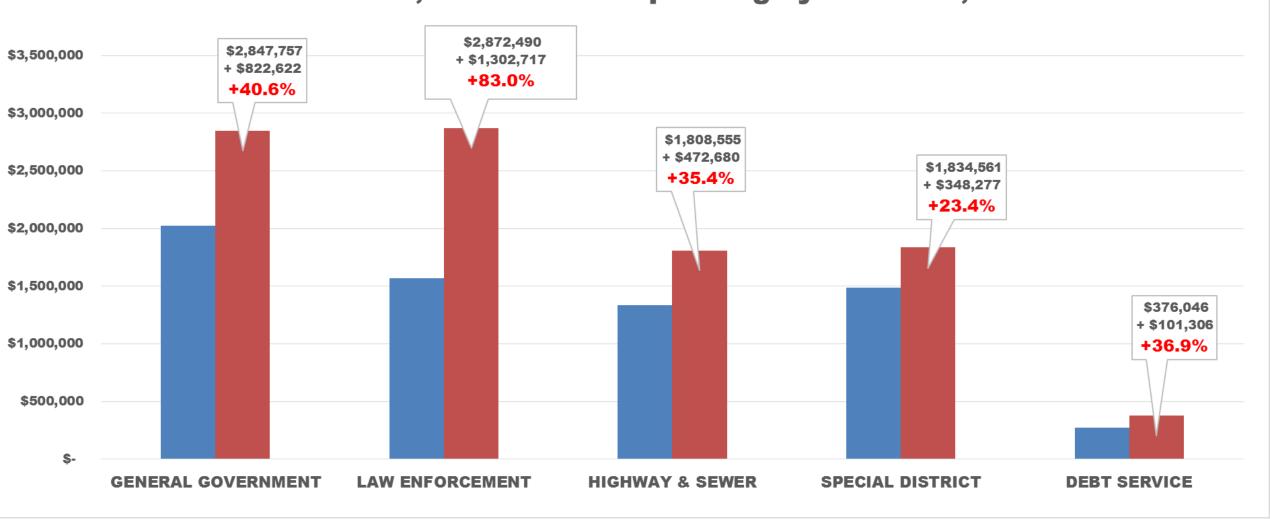
## **SPENDING BY FUNCTION 2006-2015**

#### **Town of Tuxedo, Government Spending by Function, 2006-2015**

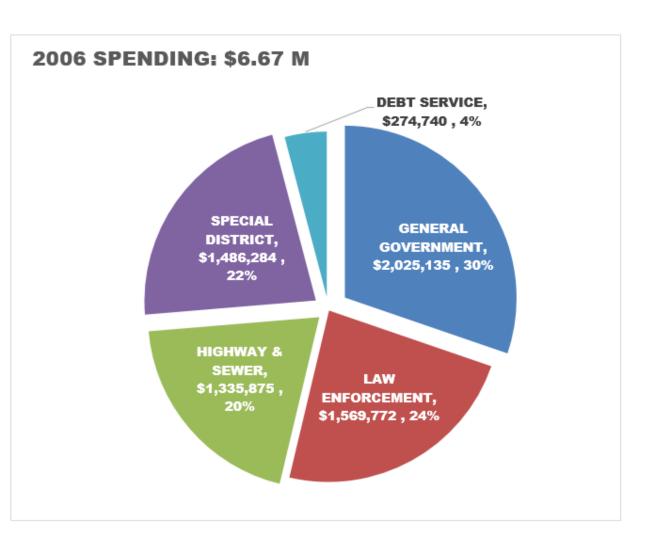


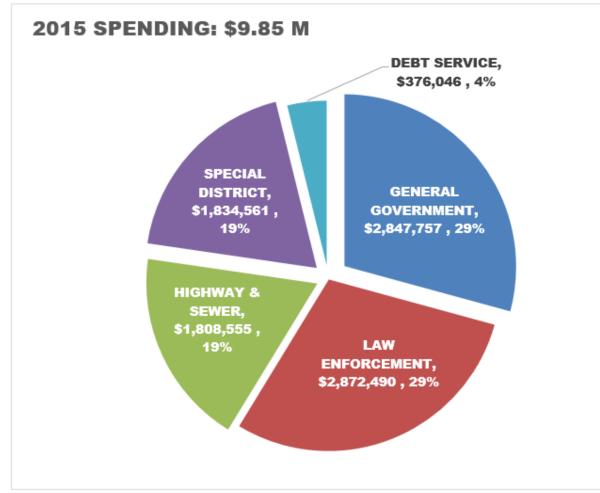
## **GOVERNMENT SPENDING 2006 VS. 2015**





## **GOVERNMENT SPENDING 2006 VS. 2015**





#### **GENERAL GOVERNANCE**

- SUPERVISOR / TOWN BOARD
- CLERK
- JUSTICE COURT
- ASSESSOR / TAX COLLECTION
- ATTORNEY
- ENGINEER
- PLANNER
- PARKS & RECREATION
- SAFETY INSPECTION
- PLANNING / ZONING / ARCHITECTURE

#### **SPECIAL DISTRICT**

- AMBULANCE
- FIRE PREVENTION
- LIBRARY

#### LAW ENFORCEMENT

- POLICE
- PUBLIC SAFETY
- EMERGENCY MANAGEMENT

#### **HIGHWAYS & SEWER**

- ROAD MAINTENANCE
- SNOW REMOVAL
- SEWER SYSTEM
- DRAINAGE SYSTEM

#### **GENERAL GOVERNANCE**

	2006	2015	<u>%</u>
<b>WAGES</b>	\$647,589	\$891,699	+37%
<b>BENEF</b>	\$270,207	\$455,217	+69%
SERV	\$1,107,339	\$1,500,841	+36%
TOTAL	\$2,025,135	\$2,847,757	+41%

#### **LAW ENFORCEMENT**

	2006	2015	<u>%</u>
<b>WAGES</b>	\$916,316	\$1,619,048	+77%
<b>BENEF</b>	\$471,255	\$1,033,184	+119%
SERV	\$182,202	\$220,258	+21%
<b>TOTAL</b>	\$1,569,772	\$2,872,490	+83%

#### **SPECIAL DISTRICT**

	2006	2015	<u>%</u>
<b>WAGES</b>	<b>\$0</b>	<b>\$0</b>	+0%
<b>BENEF</b>	<b>\$0</b>	<b>\$0</b>	+0%
SERV	\$1,486,284	\$1,834,561	+22%
TOTAL	\$1,486,284	\$1,834,561	+22%

#### **HIGHWAY & SEWER**

	2006	2015	<u>%</u>
<b>WAGES</b>	\$584,617	\$792,371	+36%
	\$310,630	\$572,262	+84%
<b>SERV</b>	\$440,627	\$443,922	+ 1%
	·		
<b>TOTAL</b>	\$1,335,875	\$1,808,555	+20%
	• •		

#### **SALARIES**

- 65 TOTAL EMPLOYEES
- 35 FULL TIME, 30 PART TIME

\$3.3M 34%

#### **BENEFITS**

- MOSTLY FOR FULL-TIME
- EMPLOYMENT TAX + PENSION + MEDICAL

\$2.1M 21%

#### **SERVICES & SUPPLIES**

- ATTORNEY, ENGINEER, AUDITING/ACCOUNTING, PLANNER
- VEHICLES & EQUIPMENT
- COMPUTERS, SOFTWARE, OFFICE
- ROAD MAINTENANCE

\$2.2M 22%

#### **SPECIAL DISTRICT**

- AMBULANCE, LIBRARY, FIRE DISTRICT

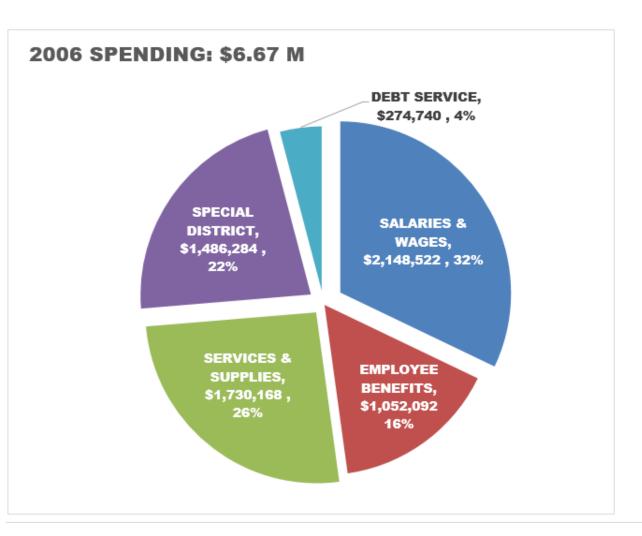
\$1.8M

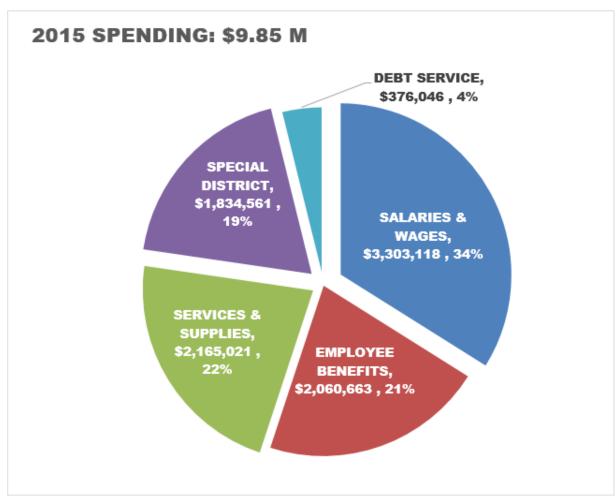
**19%** 

#### **DEBT SERVICE**

**\$0.4M, 4%** 

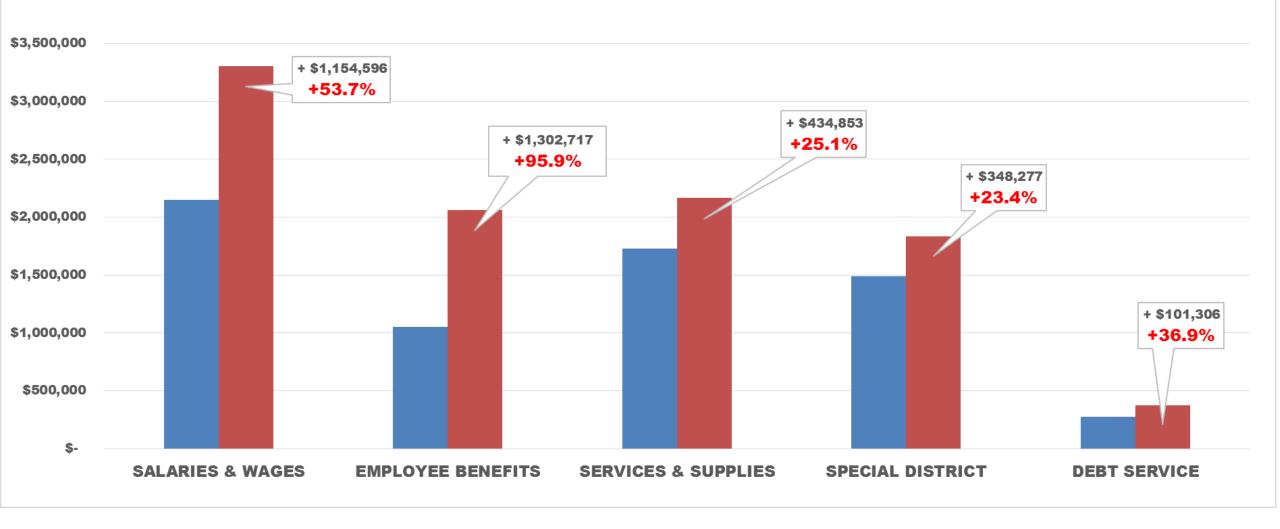
## **GOVERNMENT SPENDING 2006 VS. 2015**



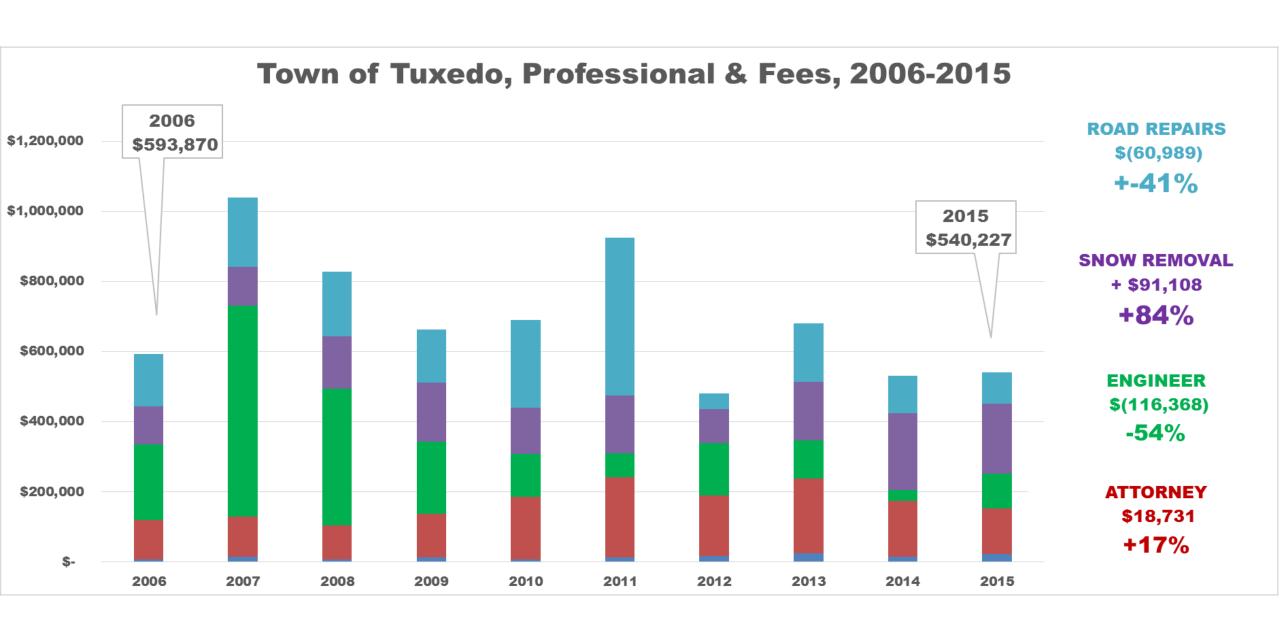


## **GOVERNMENT SPENDING 2006 VS. 2015**

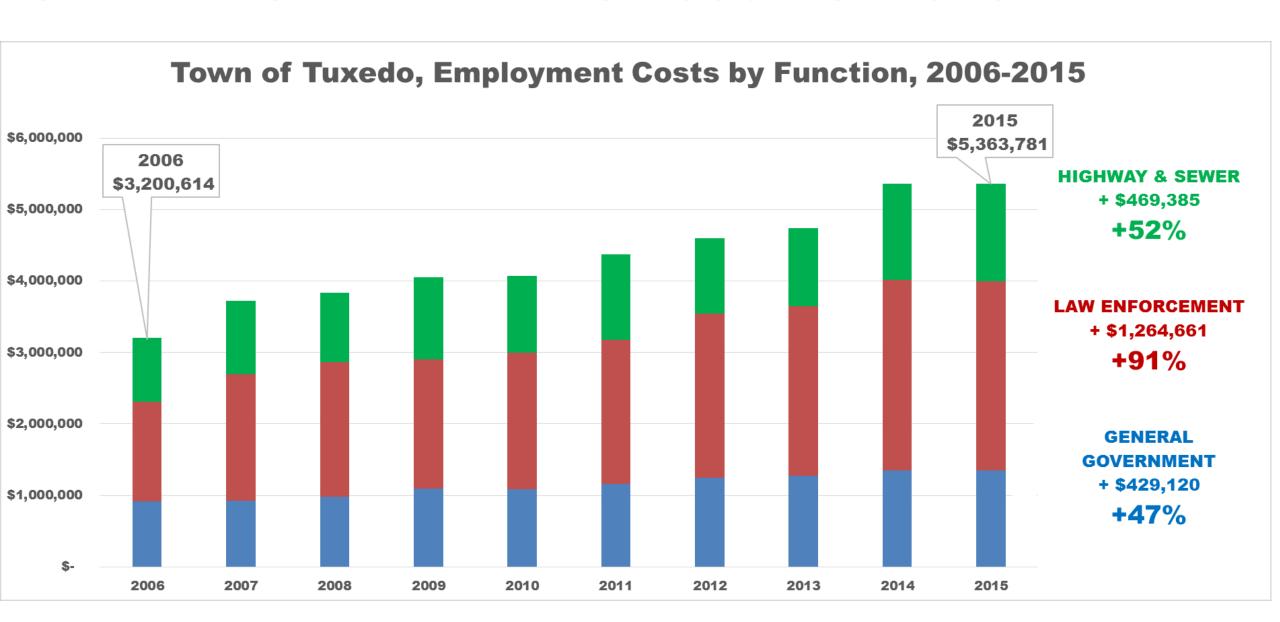




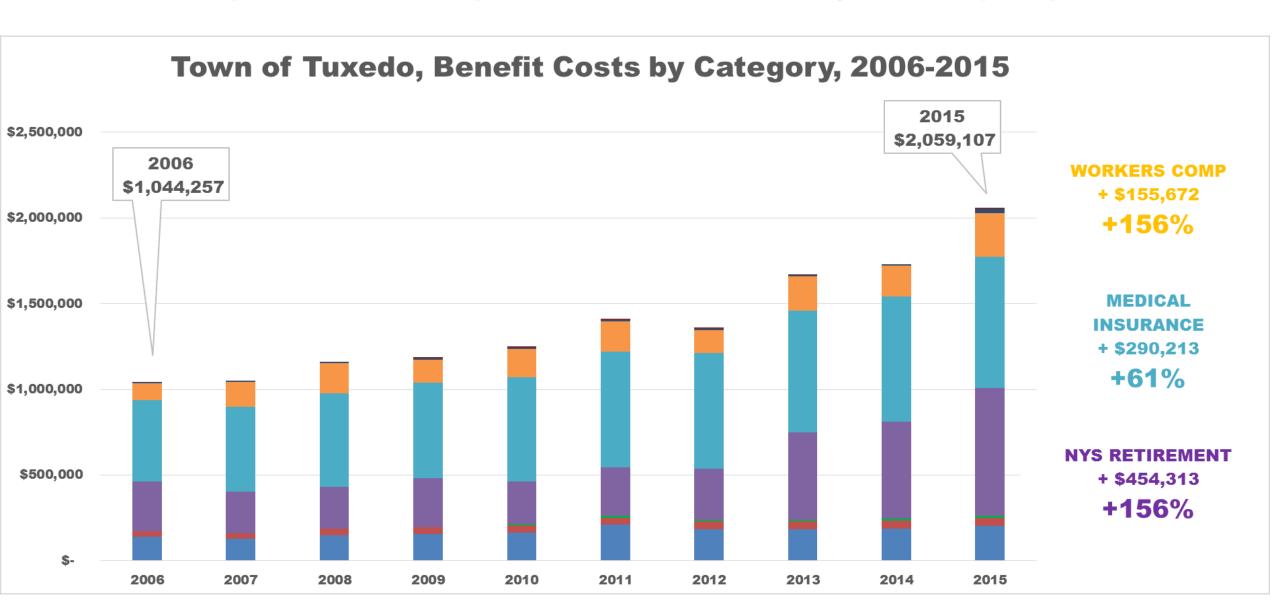
## LARGE NON-EMPLOYEE COSTS 2006 VS. 2015



# SALARIES + BENEFITS 2006 VS. 2015



## WHAT IS DRIVING BENEFIT INCREASES?



# ESTIMATED 2016 INCREASES

<b>HEALTH INSURANC</b>	E: +7.5%	+\$53,498
<b>WORKERS COMP:</b>	+4.5%	+\$17,892
NYS RETIREMENT:	-2.7%	- \$20,123

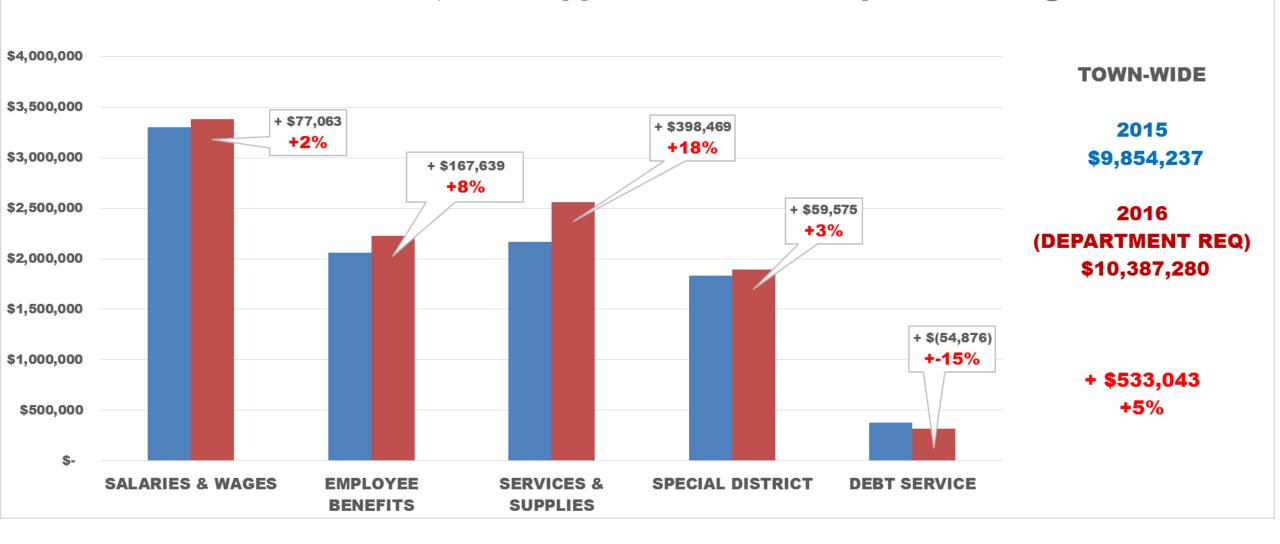
+\$51,267

NYS TAX LEVY CAP 0.7%

+\$42,433

# **DEPARTMENT BUDGETS, 2016 VS 2015**

#### Town of Tuxedo, 2015 Approved & 2016 Requested Budget



# MICHAEL RICHARDSON

# LABOR RELATIONS CONSULTANT

Town / Village	Contact	Census 2010	Distance from Tuxedo	Sq. Miles Land	Full-Time	Part-Time
Tuxedo (Town)	351-2265	3,624	220	47	12	0
Minisink (Town)	343-2393	4, <mark>4</mark> 90	30	23	no police	no police
Greenville (Town)	856-5064	4,616	37	30	no police	no police
Hamptonburgh (Town)	427-2424	5,561	25	27	no police	no police
Mount Hope (Town)	386-8886	7,018	35	25	3	16
Wawayanda (Town)	355-5700	7,266	30	35	no police	no police
Deerpark (Town)	856-5705	7,901	45	66	4	15
Crawford (Town)	744-2029	9,316	35	40	9	9
Woodbury (Town)	928-6829	10,686	9	36	21	1
Chester (Town)	469-7000	11,981	17	25	10	4
Chester (Village)	469-4681	3,969	17	2	13	4
Highlands (Town)	446-4280	12,492	20	31	0	21
Highland Falls (Village)	446-4911	3,900	20	1	9	9
Cornwall (Town)	534-8100	12,646	21	27	9	10
Cornwall (Village)	534-4200	3,018	21	2	2	12
Goshen (Town)	294-9555	13,687	22	44	9	8
Goshen (Village)	294-6750	5,454	22	3	19	3
Blooming Grove (Town)	496-5223	18,028	20	35	13	0
Washingtonville (Village)	496-3221	5,899	18	2 1/2	12	2

Town / Village	Contact	Census 2010	Distance from Tuxedo	Sq. Miles Land	Full-Time	Part-Time
Montgomery (Town)	457-2660	22,606	28	50	11	18
Montgomery (Village)	457-9661	3,814	33	1 1/2	0	30
Maybrook (Village)	427-2717	2,958	25	1 1/2	3	9
Walden (Village)	778-5595	6,978	30	5	12	14
New Windsor (Town)	565-7000	25,244	30	35	40	0
Wallkill (Town)	692-6757	27,426	28	62	_	-
Newburgh (Town)	564-1100	29,801	28	44	48	0
Warwick (Town & Village)	986-5000	32,065	14	102	31	5
Florida (Village)	651-7815	2,883	13-17	2	1	13
Greenwood Lake (Village)	477-9215	3,514	13-17	2	6	9
Monroe (Town)	782-1900	39,912	9-11	20	no police	no police
Monroe (Village)	782-8644	8,364	9-11	3 1/2	17	0
Kiryas Joel (Village)		20,175	10	1	no police	no police
Harriman (Village)	783-4421	2,424	10	1	6	3

#### HIGHWAY DEPARTMENT - 10 years of service with family medical

10 years of service Family Medical	Annual	÷ Hours Paid	÷ Hours Worked
MOTOR EQUIPMENT OPERATOR		2080	1704
Wages	\$69,929.60	\$33.62	\$41.04
Longevity	\$2,080.00	\$1.00	\$1.22
Medical Insurance (100%)	\$21,706.32	\$10.44	\$12.74
Dental/Vision Plan (100%)	\$2,030.88	\$0.98	\$1.19
Long Term Disability Insurance	\$681.60	\$0.33	\$0.40
Clothing Allowance	\$500.00	\$0.24	\$0.29
State Pension (15.8%)	\$11,377.52	\$5.47	\$6.68
Employment Taxes (11%)	\$7,921.06	\$3.81	\$4.65
Total Compensation	\$116,226.97	\$55.88	\$68.21
Additional costs of benefits		66.21%	102.88%

Employment taxes: FICA; Workers' Compensation; Disability Insurance; MTA tax

10th year of employment	Days	260 days per year
MOTOR EQUIPMENT OPERATOR		8
Holidays	12	96
Vacation	20	160
Sick Leave	10	80
Personal Leave	5	40
Total Leave	47	376
Total Work (on the job)	213	1704

#### POLICE DEPARTMENT - 10 years of service with family medical

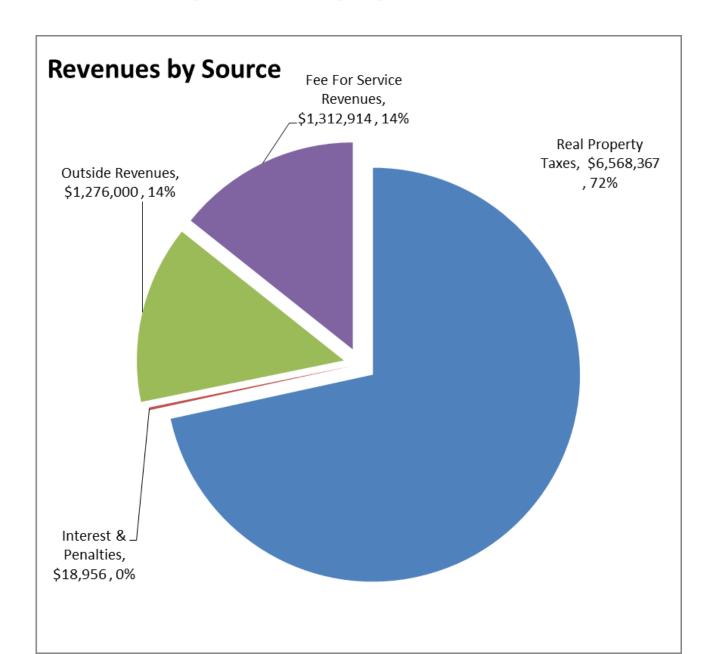
10 years of service Family Medical	Annual	÷ Hours Paid	÷ Hours Worked
POLICE OFFICER		1944	1664
Wages	\$88,492.00	\$45.52	\$53.18
Longevity (2% of salary)	\$1,769.84	\$0.91	\$1.06
Shift Differentials (2.67% of salary)	\$2,362.74	\$1.22	\$1.42
Holiday Pay (12 days)	\$4,369.98	\$2.25	\$2.63
Medical Insurance (100%)	\$21,706.32	\$11.17	\$13.04
Dental/Vision Plan (100%)	\$2,030.88	\$1.04	\$1.22
Clothing Allowance	\$725.00	\$0.37	\$0.44
State Pension (24.7%)	\$22,294.67	\$11.47	\$13.40
Employment Taxes (11%)	\$9,928.80	\$5.1 <mark>1</mark>	\$5.97
Total Compensation	\$153,680.23	\$79.05	\$92.36
Additional costs of benefits		73.67%	102.89%

Employment taxes: FICA; Workers' Compensation; Disability Insurance; MTA tax

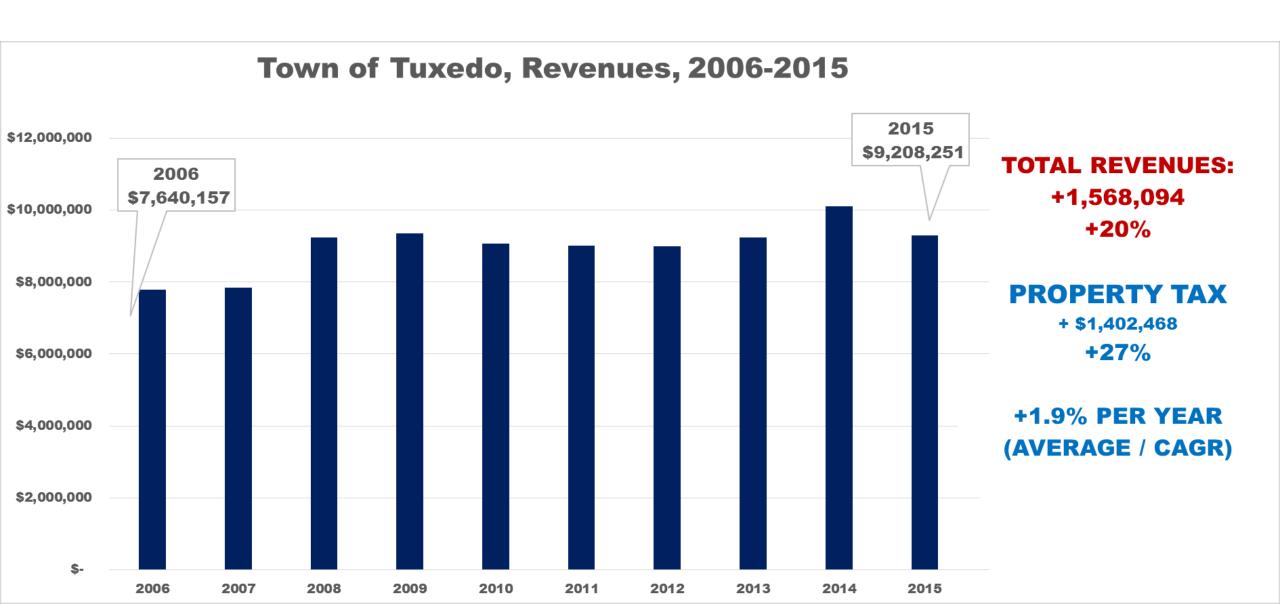
10th year of employment	Days	243 days per year
POLICE OFFICER		8
Vacation	20	160
Sick Leave	12	96
Personal Leave	3	24
Total Leave	35	280
Total Work (on the job)	208	1664

# REVENUES

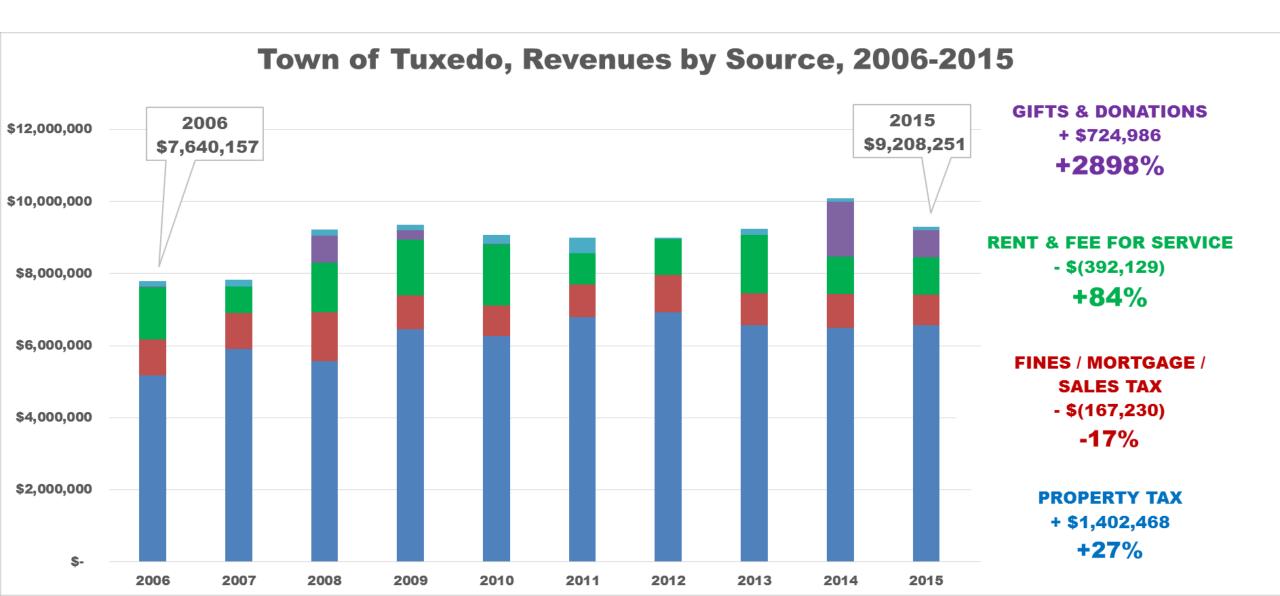
# **FUNDING THE TOWN GOVERMENT**



## **TOTAL TOWN REVENUES 2006-2015**



## **REVENUES BY SOURCE 2006-2015**



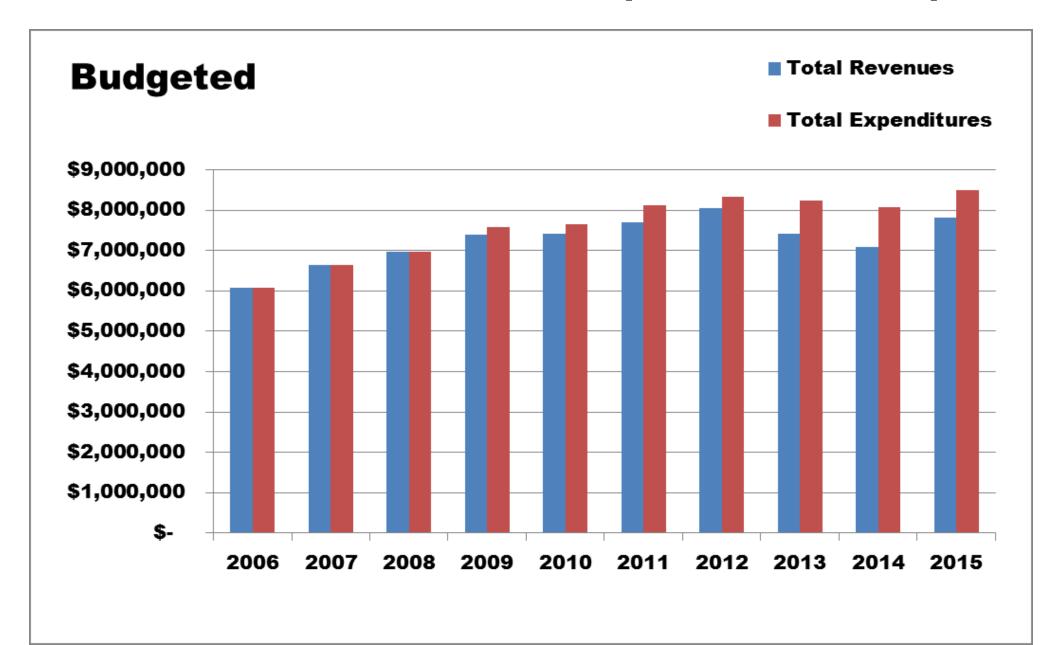
# **MAJOR GIFTS & DONATIONS**

2014: **GENTING** +\$1,500,000

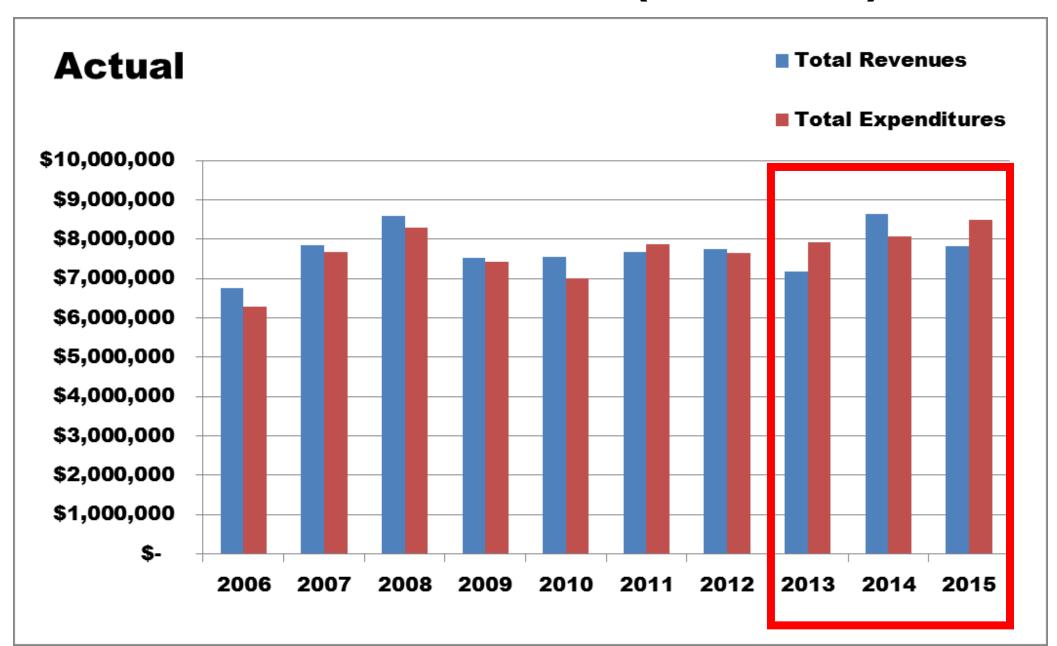
2015: TUXEDO FARMS +\$ 750,000

+\$2,250,000

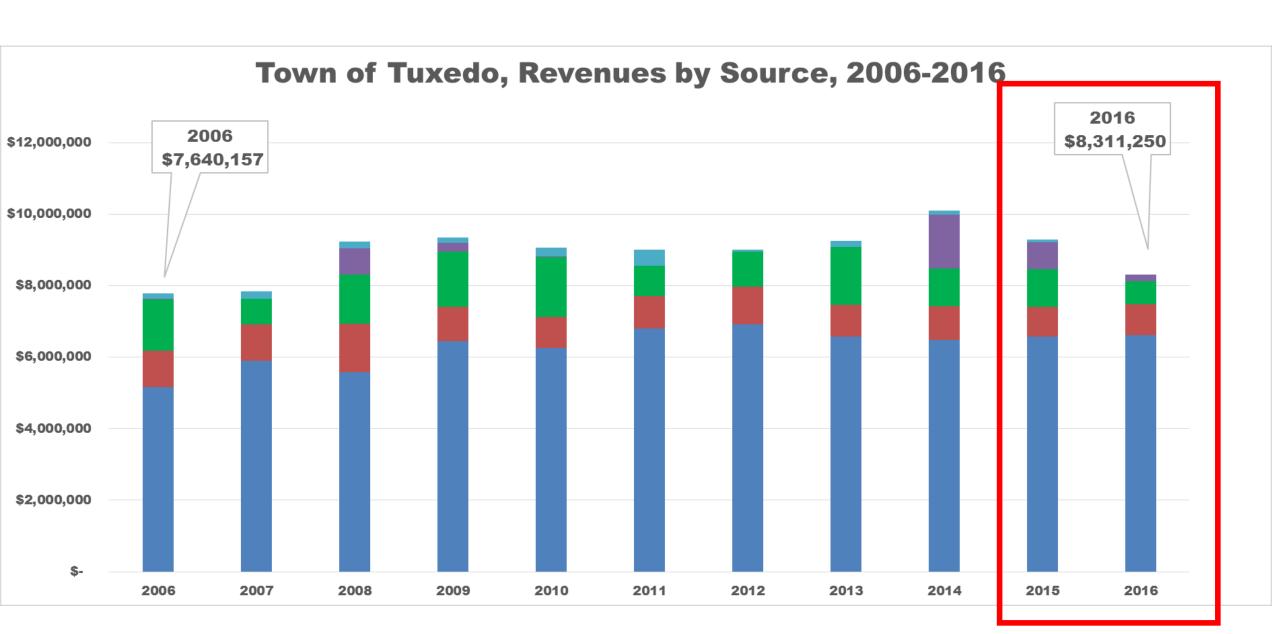
# REVENUES VS. EXPENSES (BUDGETED)



# **REVENUES VS. EXPENSES (ACTUAL)**




## 2016 REVENUES AT PROPERTY TAX CAP



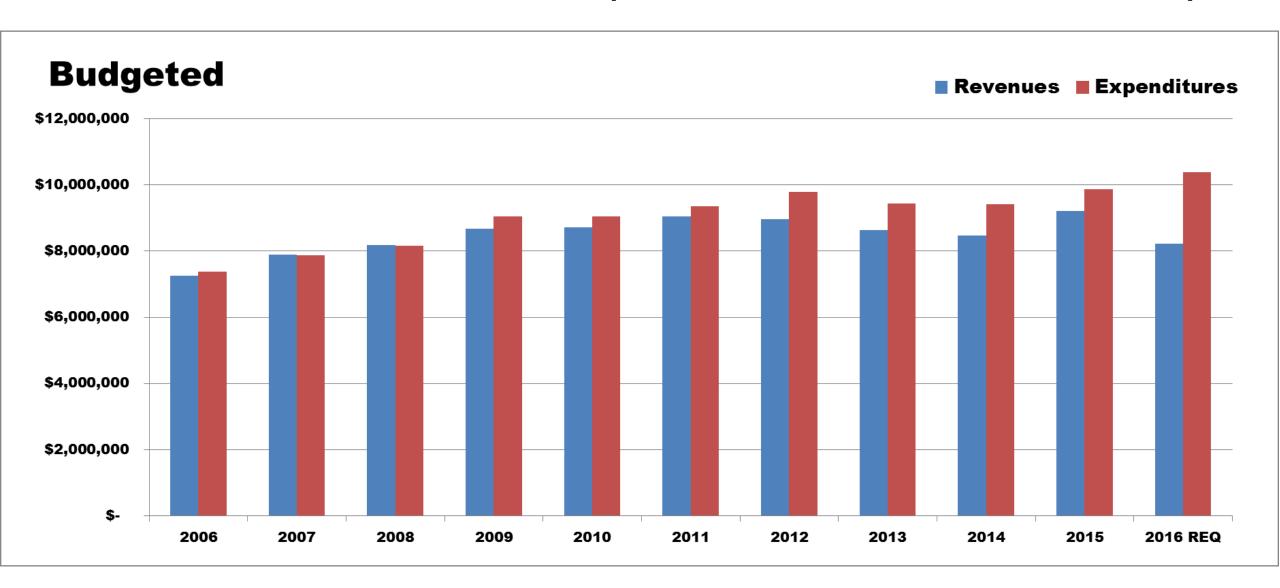
# **DEPARTMENT BUDGETS, 2016 VS 2015**

#### Town of Tuxedo, 2015 Approved & 2016 Requested Budget

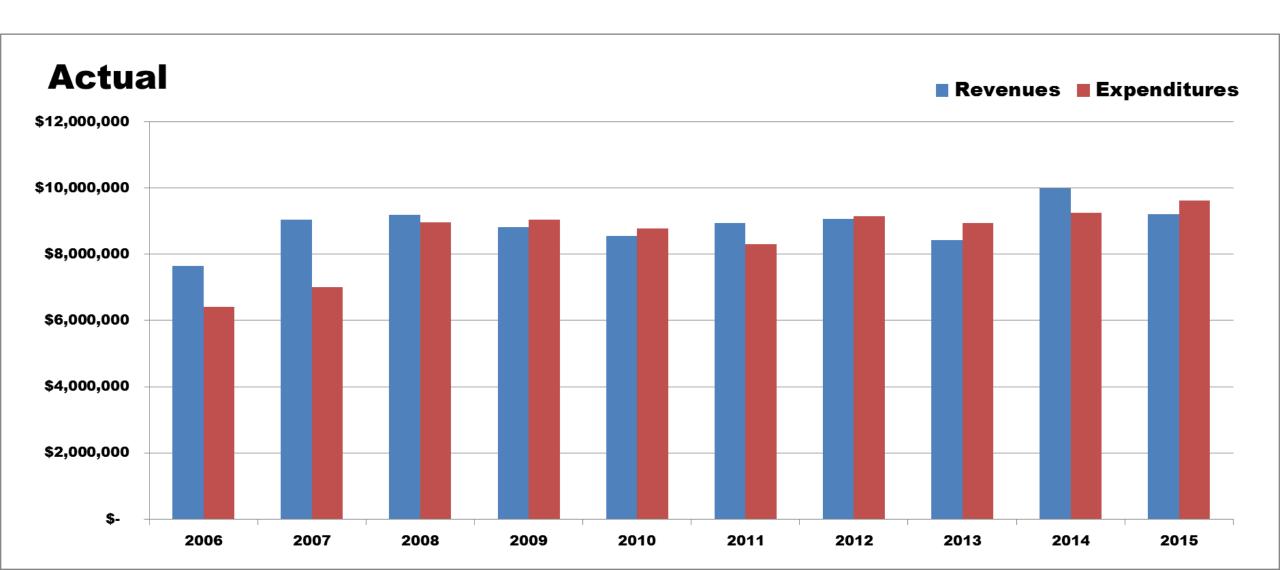


## 2016 – 2016 REVENUES VS. EXPENSES

(2016 DEPARTMENT REQUESTED)



#### 2016 – 2016 ACTUAL REVENUES & EXPENSES



#### **Fund Balances**

#### **UNAUDITED**

#### **Current & Projected**

#### By Fund

Tota	al		\$ 165,196	\$ 1,090,005	\$ 74,782
	SD	Drainage	\$ 25,740	\$ 37,225	\$ 222,641
	SS	Sewer	\$ 359,829	\$ 505,960	\$ 371,206
	SR	Refuse	\$ 328,654	\$ 474,785	\$ 431,322
	DB	Highway Outside Vil	\$ 154,117	\$ (2,389)	\$ 122,096
	DA	Highway Town Wide	\$ (56,226)	\$ (206,901)	\$ (494,392)
	В	General Outside Vil	\$ (1,303,573)	\$ (610,554)	\$ (1,379,930)
	Α	General Town Wide	\$ 656,655	\$ 891,877	\$ 801,838
	Fund	Description	1/1/2015	9/30/2015	12/31/15 (est)

## State: Several local communities in fiscal stress

Tuxedo makes list for third year in row







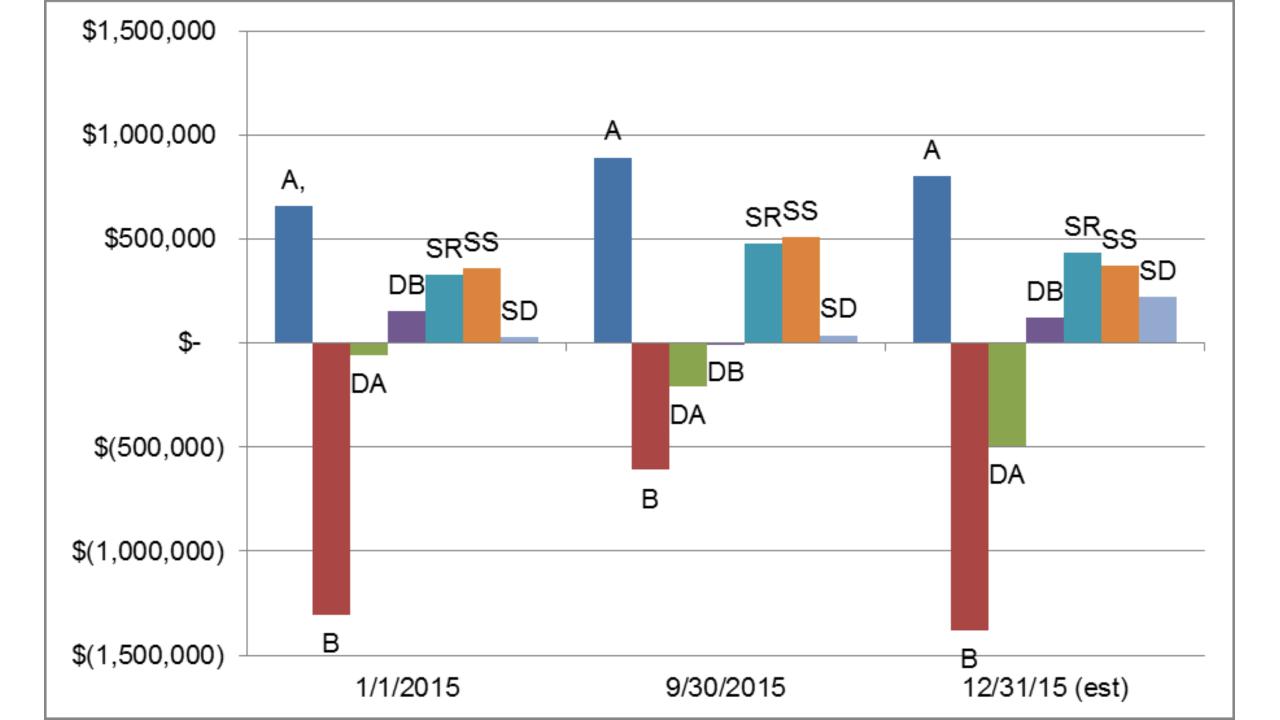
By Hema Easley Times Herald-Record

Posted Sep. 23, 2015 at 9:03 PM Updated Sep 23, 2015 at 9:04 PM

The state Comptroller's Office has designated Tuxedo a municipality "Susceptible to Fiscal Stress," the third year in a row that the town has made the list.

Fiscal Eligibility for Financial Restructuring Board Services and Assistance Based on Statutory Criteria

	riscai E	ingibility for	Financiai Restructurin	ng Board Services and A	ssistance Based on St	atutory Criteria	
Sorted by Name							
# Name of Municipality	Class	County	*Average Full Value Property Tax Rates (eligible if above 7.0554)	*Missing Tax Levy Data (used to calculate full value tax rates) <sup>1</sup>	*Average Fund Balance Percentages (eligible if below 5%)	*Missing Annual Financial Reports (used to calculate fund balance percentage) <sup>1</sup>	Automatically Fiscally Eligible
1401 Sweden	Town	Monroe	4.3906		/11 QQ%		No
1402 Sylvan Beach	Village	Oneida	3.8863		33.91%		No
1436 Turin	Village	Lewis	5.5570		97.41%		No
1437 Tuscarora	Town	Steuben	6.2742		58.72%		No
1456 Tustell	TOWIT	Sullivali	0.5555		112./3%		INO
1439 Tuxedo	Town	Orange	4.5064		4.55%		Yes
1440 Tuxedo Park	village	Orange	5.5099		24.15%		NO
1441 Tyre	Town	Seneca	9.9374		104.05%		Yes
1442 Tyrone	Town	Schuyler	3.9149		25.89%		No
1410 Thomaston	Village	Nassau	2.2579		40.26%		No
1411 Thompson	Town	Sullivan	3.7384		113.26%		No
1412 Throop	Town	Cayug^	2 0/171		174.040/		No
1413 Thurman	Town	Warre					No
1414 Thurston	Town	Steub					Yes
1415 Ticonderoga	Town	Essex				2013	No
1416 Tioga	County	Tioga				L.	Yes
1417 Tioga	Town	Tioga	*Avc	erage Fur	٠d '	^	No
1418 Tivoli	Village	Dutch	746	raye i ui	IU		No
1419 Tompkins	County	Tomp				2013	No
1420 Tompkins	Town	Delaw	Ralance	e Percent	Sane.		No
1421 Tonawanda	City	Erie	Dalance	, , 0,00111	ugos		Yes
1422 Tonawanda	Town	Erie			I=0/\		Yes
1423 Torrey	Town	Yates	(eligible	e if below	/ 5%) 1		No
1424 Trenton	Town	Oneid	(Single)	J II DOION	, <b>~</b> / 0 /		No
1425 Triangle	Town	Broon					No
1426 Troupsburg	Town	Steub		44 000/			No
1427 Troy	City	Rensselaer	10.2283		22.27%		Yes
1/128 Trumanshurg	Village	Tompkins	5 8562		67.16%		No



## TWO OPTIONS

### **RAISE REVENUES (PROPERTY TAX)**

OR

REDUCE EXPENDITURES

# IF INCREASE IS PASSED TO TAXPAYER

#### HYPOTHETICAL TAX LEVY INCREASE

#### **2016 TAX RATE SCHEDULE**

TOTAL		\$	10,141,883	\$	1,696,400	\$	-	\$	8,445,483					28.6%
SD	Sterling Mine Estate DD	\$	11,535	\$	_	\$	-	\$	11,535	\$	23			
SS	Sewer District	\$	291,807	\$	42,000	\$	-	\$	249,807	\$	421			
SR1	Tuxedo Refuse District	\$	197,091	\$	-	\$	-	\$	197,091	\$	1,100			
SL	Tuxedo Library District	\$	511,868	\$	_	\$	-	\$	511,868	\$	182,469,316	2.8	2.8	2.0%
SF	Joint Fire District	\$	857,475	\$	-	\$	-	\$	857,475	\$	183,656,467	4.7	4.7	0.0%
SPECIAL [	DISTRICT													
DB	Highway Fund-Town Outside Village	\$	485,528	\$	51,200	\$	-	\$	434,328	\$	102,809,432	4.2	1.5	176.2%
В	General Fund-Town Outside Village	\$	3,357,273	\$	550,000	\$	-	\$	2,807,273	\$	102,809,432	27.3	24.8	10.2%
TOWN O	UTSIDE VILLAGE													
DA	Highway Fund - Townwide	\$	1,585,221	\$	48,200	\$	-	\$	1,537,021	\$	176,110,575	8.7	5.6	56.0%
A	General Fund Townwide	\$	2,844,084	\$	1,005,000	. <u></u>	-	\$	1,839,084	<u></u>	176,110,575	10.4	5.8	80.6%
TOWN W	IDE													
FUND	DESCRIPTION	AP	PROPRI	ES	T. REVENUES	RE	ESERVE	TAX	CLEVY	AS	SSES. VALUE 11	I PLIED RATI PR	IOR YEAR	CHANGE %

#### HYPOTHETICAL TAX LEVY INCREASE

#### 2016 HYPOTHETICAL TAX BILL

FUND	DESCRIPTION	FULL	MARKET	TAX	VALUE	RATE INCR	2015 TAX		2016 T	AX
COUNTY										
Α	General Fund Townwide	\$	500,000	\$	131,600	0.00	\$	2,902	\$	2,902
TOWN W	/IDE									
Α	General Fund Townwide	\$	500,000	\$	131,600	4.66	\$	1,497	\$	2,704
DA	Highway Fund - Townwide	\$	500,000	\$	131,600	3.13	\$	736	\$	1,149
-										72.5%
TOWNO	UTSIDE VILLAGE									
В	General Fund-Town Outside Village	\$	500,000	\$	131,600	2.53	\$	3,261	\$	3,594
DB	Highway Fund-Town Outside Village	\$	500,000	\$	131,600	2.69	\$	201	\$	556

19.9%

SF	Joint Fire District	\$ 500,000 \$	131,600	\$ 600	\$ 600
SL	Tuxedo Library District	\$ 500,000 \$	131,600	\$ 362	\$ 362

TOTAL \$ 9,559 \$ 11,868

\$ INCREASE	\$ 2,308
% INCREASE	24.1%



## Financial Restructuring Board

for Local Governments

Fiscal Eligibility for Financial Restructuring Board Services and Assistance Based on Statutory Criteria

	riscai E	ingibility for	Financiai Restructurin	ng Board Services and A	ssistance Based on St	atutory Criteria	
Sorted by Name							
# Name of Municipality	Class	County	*Average Full Value Property Tax Rates (eligible if above 7.0554)	*Missing Tax Levy Data (used to calculate full value tax rates) <sup>1</sup>	*Average Fund Balance Percentages (eligible if below 5%)	*Missing Annual Financial Reports (used to calculate fund balance percentage) <sup>1</sup>	Automatically Fiscally Eligible
1401 Sweden	Town	Monroe	4.3906		/11 QQ%		No
1402 Sylvan Beach	Village	Oneida	3.8863		33.91%		No
1436 Turin	Village	Lewis	5.5570		97.41%		No
1437 Tuscarora	Town	Steuben	6.2742		58.72%		No
1456 Tustell	TOWIT	Sullivali	0.5555		112./3%		INO
1439 Tuxedo	Town	Orange	4.5064		4.55%		Yes
1440 Tuxedo Park	village	Orange	5.5099		24.15%		NO
1441 Tyre	Town	Seneca	9.9374		104.05%		Yes
1442 Tyrone	Town	Schuyler	3.9149		25.89%		No
1410 Thomaston	Village	Nassau	2.2579		40.26%		No
1411 Thompson	Town	Sullivan	3.7384		113.26%		No
1412 Throop	Town	Cayug^	2 0/171		174.040/		No
1413 Thurman	Town	Warre					No
1414 Thurston	Town	Steub					Yes
1415 Ticonderoga	Town	Essex				2013	No
1416 Tioga	County	Tioga				L.	Yes
1417 Tioga	Town	Tioga	*Avc	erage Fur	٠d '	^	No
1418 Tivoli	Village	Dutch	746	raye i ui	IU		No
1419 Tompkins	County	Tomp				2013	No
1420 Tompkins	Town	Delaw	Ralance	e Percent	Sane.		No
1421 Tonawanda	City	Erie	Dalance	, , 0,00111	ugos		Yes
1422 Tonawanda	Town	Erie			I=0/\		Yes
1423 Torrey	Town	Yates	(eligible	e if below	/ 5%) 1		No
1424 Trenton	Town	Oneid	(Single)	J II DOION	, <b>~</b> / 0 /		No
1425 Triangle	Town	Broon					No
1426 Troupsburg	Town	Steub		44 000/			No
1427 Troy	City	Rensselaer	10.2283		22.27%		Yes
1/128 Trumanshurg	Village	Tompkins	5 8562		67.16%		No

## 2016 TENTATIVE BUDGET

## APPROPRIATIONS (SPENDING)

		ACTUAL FULL YR 2014	MODIFIED BUDGET 2015	YTD (AUG) ACTUAL 2015	TENTATIVE BUDGET 2016	PRELIM BUDGET 2015	ADOPTED BUDGET 2015	CHANGE FROM 2015	%CHANGE FROM 2015
Appropriations									
General Fund Townwide	A	3,117,290	3,094,045	1,967,996	2,770,383			(323,662)	-10.46%
General Fund-Town Outside Village	В	2,908,945	3,299,611	2,120,615	2,437,133			(862,478)	-26.14%
Highway Fund - Townwide	DA	1,017,674	1,220,223	1,082,089	1,168,103			(52,120)	-4.27%
Highway Fund-Town Outside Village	DB	429,213	334,759	202,385	365,528			30,770	9.19%
Joint Fire District	SF	822,945	857,475	857,475	857,475			-	0.00%
Tuxedo Library District	SL	487,666	501,931	501,931	511,868			9,937	1.98%
Tuxedo Refuse District	SR1	197,331	197,901	99,253	197,901			-	0.00%
Tuxedo Refuse District	SR2	-	-	-	-			-	0.00%
Sewer District	SS	326,511	336,757	176,312	291,807			(44,950)	-13.35%
Sterling Mine Estate DD	SD	12,496	11,535	11,485	11,535				0.00%
Total Appropriations		9,320,071	9,854,237	7,019,542	8,611,733			(1,242,503)	-12.61%
	•								

## APPROPRIATIONS (SPENDING)

		ACTUAL FULL YR 2014	MODIFIED BUDGET 2015	YTD (AUG) ACTUAL 2015	TENTATIVE BUDGET 2016	PRELIM BUDGET 2015	ADOPTED BUDGET 2015	CHANGE FROM 2015	%CHANGE FROM 2015
Appropriations									
General Fund Townwide	A	3,117,290	3,094,045	1,967,996	2,770,383			(323,662)	-10.46%
General Fund-Town Outside Village	В	2,908,945	3,299,611	2,120,615	2,437,133			(862,478)	-26.14%
Highway Fund - Townwide	DA	1,017,674	1,220,223	1,082,089	1,168,103			(52,120)	-4.27%
Highway Fund-Town Outside Village	DB	429,213	334,759	202,385	365,528			30,770	9.19%
Joint Fire District	SF	822,945	857,475	857,475	857,475			-	0.00%
Tuxedo Library District	SL	487,666	501,931	501,931	511,868			9,937	1.98%
Tuxedo Refuse District	SR1	197,331	197,901	99,253	197,901			-	0.00%
Tuxedo Refuse District	SR2	-	-	-	-			-	0.00%
Sewer District	SS	326,511	336,757	176,312	291,807			(44,950)	-13.35%
Sterling Mine Estate DD	SD	12,496	11,535	11,485	11,535				0.00%
Total Appropriations		9,320,071	9,854,237	7,019,542	8,611,733			(1,242,503)	-12.61%
	•								

## **REVENUES**

		ACTUAL FULL YR 2014	MODIFIED BUDGET 2015	YTD (AUG) ACTUAL 2015	TENTATIVE BUDGET 2016	PRELIM BUDGET 2015	ADOPTED BUDGET 2015	CHANGE FROM 2015	%CHANGE FROM 2015
Revenues									
General Fund Townwide	A	2,568,625	2,996,045	2,487,796	2,245,383			(750,662)	-25.06%
General Fund-Town Outside Village	В	2,428,755	3,029,611	3,085,014	2,962,133			(67,478)	-2.23%
Highway Fund - Townwide	DA	1,020,162	985,625	985,223	1,168,103			182,478	18.51%
Highway Fund-Town Outside Village	DB	523,763	204,028	199,688	365,528			161,500	79.16%
Joint Fire District	SF	822,945	857,475	857,475	857,475			-	0.00%
Tuxedo Library District	SL	487,666	501,931	501,931	511,868			9,937	1.98%
Tuxedo Refuse District	SR1	196,091	198,901	196,901	197,901			(1,000)	-0.50%
Tuxedo Refuse District	SR2	100,000	-	-	-			-	0.00%
Sewer District	SS	322,471	336,757	335,674	291,807			(44,950)	-13.35%
Sterling Mine Estate DD	SD	6,846	12,036	11,936	11,535			(501)	-1.16%
Total Revenues	_	8,477,324	9,122,409	8,661,638	8,611,733			(510,676)	-5.60%
	=					<del></del>			

## TAX SCHEDULE 2016 TENTATIVE

Town Wide		Estimated Approp. 2016	Less Estimated Revenues	Less Fund Balance & Appr Reser	Tax Levy 2016	Tax Levy 2015	% change From 2015	Taxable Assessed Value	2016 Implied Tax Rate \$\$ per 1,000	2015 Tax Rate \$\$ per 1,000	% change
General Fund Townwide	A	2,770,383	954,000	525,000	1,291,383	1,018,095	26.8%	176,110,575	7.3	5.8	26.8%
Highway-Townwide	DA	1,168,103	48,200	323,000	1,119,903	985,223	13.7%	176,110,575	6.4	5.6	13.7%
Highway-Townwide	DA	3,938,485	1,002,200	525,000	2,411,285	2,003,318	20.4%	176,110,575	13.7	11.4	20.4%
Town Outside Village		3,730,403	1,002,200	323,000	2,411,203	2,003,310	20.470	170,110,373	13.7	11,4	20.470
General Fund-Town Outside Village	В	2,437,133	550,000		2,412,133	2,547,111	-5.3%	102,809,432	23.5	24.8	-5.3%
Highway Fund-Town Outside Village	DB	365,528	51,200		314,328	157,259	99.9%	102,809,432	3.1	1.5	99.9%
		2,802,662	601,200	-	2,726,462	2,704,370	0.8%	102,809,432	26.5	26.3	0.8%
Special District		,,,,,,,,,,,,,,,,,,,,,,,,,,,,,,,,,,,,,,,				, , , , , , , , , , , , , , , , , , , ,					
Joint Fire District	SF	857,475	20,000	_	837,475	827,475	1.2%	183,656,467	4.6	4.6	0.0%
Tuxedo Library District	SL	511,868	-	_	511,868	501,931	2.0%	182,469,316	2.8	2.8	2.0%
Tuxedo Refuse District (Homes IWS)	SR2	197,901		-	197,901	196,901	0.5%	1,100			
Tuxedo Refuse District 2 (Leaf P/U)	SR1	-	-	-	-	-		-			
Sewer District	SS	291,807	42,000	-	249,807	292,887	-14.7%	421			
Sterling Mine Estate DD	SD	11,535	-	-	11,535	11,485	0.4%	23			
		1,870,586	62,000	-	1,808,586	1,830,679	1.2%				
Summary - All Funds		Estimated Approp. 2016	Less Estimated Revenues	Less Fund Balance & Appr Reser	Tax Levy 2016	Tax Levy 2015	% change From 2015				
Town of Tuxedo		8,611,733	1,665,400	525,000	6,946,333	6,538,367	6.2%				